

The CMA Exam: Test-Taking Tips & Strategies



The Association of Accountants and Financial Professionals in Business

Gleim CMA Review

Today's Sponsor

Gleim CMA Review

Featured Presenters



Mitra Kleinberg
Strategic Partnerships
Manager
IMA



Amy Ford, CMA, FMAA, CPA
Assistant Professor
Augustana College



Corbin Lynn, CMA, CPA Senior Tax Associate CBIZ Advisors, LLC

Agenda

- 1. Why become a CMA?
- 2. The certification process
- 3. Study and Exam Tips
- 4. Steps to become a CMA



Why Should You Become a CMA?

- The CMA is a relevant and rigorous professional certification exam
- Confirms that an individual has a mastery of the critical skills and knowledge in planning, analysis, control and decision support
- Year after year, IMA's Salary Surveys continue to show that CMA-certified individuals earn more than their non-certified peers

Starting the Certification Process

1) Join IMA

- Professional members: \$295/year
- Student members: \$49/year

2) Pay the CMA Entrance Fee

- Professional members: \$300
- Student members: \$225

3) Exam Part Fees

- Professional members: \$495 per part
- Student members: \$370 per part

CMA Exam Structure

Part 1: Financial Planning, Performance, and Analytics



External financial reporting decisions



Planning, budgeting, and forecasting



Performance management



Cost management



Internal controls



Technology and Analytics

Part 2: Strategic Financial Management



Financial statement analysis



Corporate finance



Business Decision analysis



Enterprise Risk management



Capital Investment decisions



Professional ethics

Each exam part is four hours long:

100 multiple-choice questions, followed by two 30-minute essay problems

CMA Handbook

- An important resource for CMA candidates is the CMA Handbook
- Find it on the IMA website

<u>www.imanet.org</u> -> Certifications -> CMA Handbook



CMA Handbook

Your Guide to Information and Requirements for CMA Certification



IMA's Certification for Accountants and Financial Professionals in Business

Exam Testing

- Prometric Testing Center
 - www.prometric.com/ICMA to schedule your exam
- Three exam testing windows offered each year
 - January and February
 - May and June
 - September and October

What to Expect at the Testing Center

- Arrive early at least 30 minutes prior to testing time
- Bring personal identification
 - A valid (non-expired passport), or
 - Two original forms of id, one with a photograph, both with your signature
 - Student ids and social security cards are not acceptable
- Small lockers are available for storage of personal items
 - Personal items cannot be brought into the testing area
- Wear comfortable clothes

What to Expect at the Testing Center

Where You'll Take the Test:

Private, modular testing booth with ample workspace and lighting

Calculator Policy

- Simple 6-function model, or
- Financial calculator models allowed:
 - HP 10 BII, HP 10BII+, HP 12C, HP 12C Platinum
 - Texas Instruments BA II+

Scrap Paper and Pencils Will be Provided

 Be neat when using your scrap paper, so that you can refer back to your notes and calculations

What to Expect at the Testing Center

CMA Exam Tutorial

- 15 minutes, does not count toward exam time
- Learn how to navigate through testing system, mark questions, etc.
- May use this time to write down formulas, definitions, on scrap paper
- No food or drink allowed
- Bathroom breaks allowed, but will use up your exam time
- Fingerprinting requirement




Study Tips

- Establish a regular study schedule
- Pace yourself don't cram
- Don't spend too much time studying content that you already know; get out of your comfort zone and study topics that you find difficult and challenging
- Create your own flashcards with formulas or terms
- Write out your own notes, in your own words
 - This enhances the learning process

Study Tips

- Use CMA exam prep materials
- Test your knowledge with retired exam questions (both multiple choice and essay)
- Be sure to completely understand all concepts
- The exam preparation process takes TIME
- Figure out how you'll plan study time into each week
- The amount of time needed to prepare will depend on you, your experience, your skills, etc.



CMA Exam Preparation Options

- Gauge your study needs with the CMA Exam Support Package (ESP)
- Flexible exam prep options offered by review course providers worldwide
- Various learning options to fit your style



Guest Presenter

Corbin Lynn, CMA, CPA
Senior Tax Associate
CBIZ Advisors, LLC





The Association of Accountants and Financial Professionals in Business

Exam Strategy

To pass the exam, you need:

- Knowledge
- Confidence
- Effective Time Management



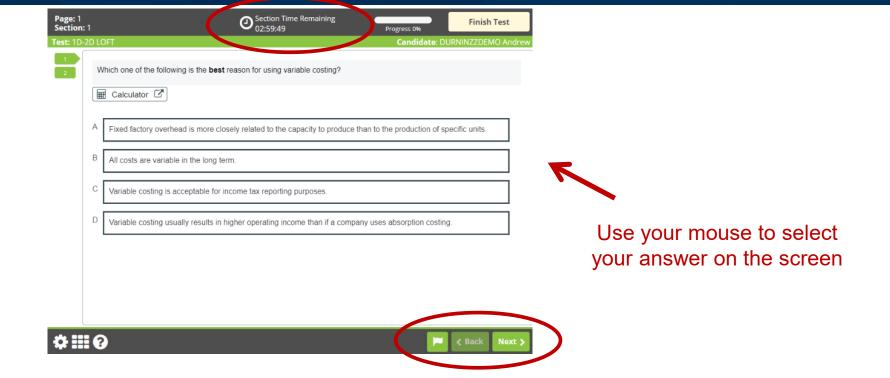
Exam Strategy: Multiple Choice Questions

- Answer a question in your mind before looking at answer options
- Pay close attention to wording of each question
 - Look for words like "except," "least" and "most"
- Three-Pass Technique for Multiple Choice section
 - 1) Read questions and answer non-computational ones; mark others
 - 2) Answer computational questions, leave questions that you are unsure about marked
 - 3) Review marked questions

Exam Strategy: Multiple Choice Questions

- Answer all questions
 - An unanswered question is automatically incorrect
- Biggest risk: Spending too much time on one question
 - On average, plan to spend about 1.5 minutes per question
- Maintain a positive mental outlook!
- Review, correct, go back to more difficult questions
- You have up to 3 hours to complete multiple choice section
 - If you finish in less than 3 hours, then you can carry forward any unused time to the essay section

Multiple Choice: Sample Screen Shot



- Don't be afraid of the essay section of the exam!
- This section provides a great opportunity to earn partial credit
 - Be sure to show your work and assumptions
- There will be between 4 and 7 questions for each essay scenario
- You can scroll between questions and scenarios within the essay section of the exam
 - Helps to determine how much time you will need for responses

Pay close attention to verbs

- For example: If the question asks you to compare or contrast, don't define something
- Read the entire question to understand all requirements
 - You may have more than one requirement, for example:
 - "Define abc and interpret its applicability to xyz."

Writing skills

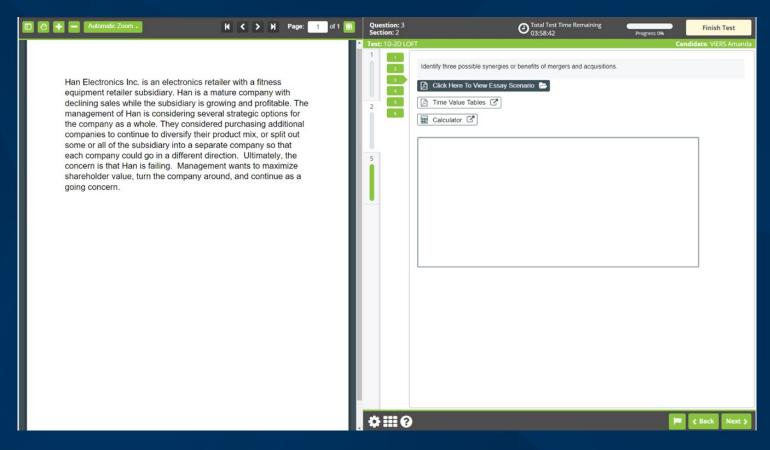
- Focus is on use of standard English, organization and clarity
- Graders are looking for effective writing skills

- Be brief and to the point
 - It's ok to use bullet points
- Do not leave a questions blank
 - If short on time, at least write an outline of your main points
- Graders are looking to give you points, not take them away
 - Make it as easy as possible for graders to give you points!

- Type your responses into a text box
 - Similar to MS Word, but with more simple functionality

Be sure to use all of the time available to you

Essay: Sample Screen Shot



Exam Structure & Feedback

- Exam structure
 - 3 hours of multiple choice questions ~ 75% of score
 - 1 hour of essay questions ~ 25% of score
- Must earn at least 50% on multiple choice section in order to advance to essay section
- Exam results available approximately 6 weeks after end of testing month
 - Test in May → Results available in mid-July
 - Test in June → Results available in mid-August
 - Results emailed to candidates, and also posted to your IMA profile

When the Exam is Over

Scaled score, with 500 maximum points

Passing score = 360 or higher

If you pass:

 Start preparing for the next exam or complete the certification process requirements

If you don't pass:

- Create a strategy to retake the exam as soon as possible
- Prometric will send a Performance Report ~ 2 weeks after exam results are available
 - Basic feedback provided; shows topics that need improvement

Steps to Becoming a CMA


Once You've Passed the Two Exam Parts -

- Submit proof of your educational requirement to IMA
- Complete and submit the Experience Verification Form (available on the IMA website)
- You'll receive your CMA certificate number once your education and experience documents have been verified
- Your CMA certificate will be mailed in 2-3 weeks

You can now use "CMA" after your name!

Note: Your annual CPE requirement will begin in the calendar year after you pass both exam parts.

Best of luck to you on the CMA Exam!



Q&A



Mitra Kleinberg
Strategic Partnerships
Manager
IMA



Amy Ford, CMA, FMAA, CPA
Assistant Professor
Augustana College



Corbin Lynn, CMA, CPA Senior Tax Associate CBIZ Advisors, LLC

Thank you!

Gleim

https://www.gleim.com/cma-review/



The Association of Accountants and Financial Professionals in Business

